

GOVERNMENT OF KARNATAKA

DEPARTMENT OF HEALTH & FAMILY WELFARE

COVID-19

MEDIA BULLETIN

DATE: 13.01.2023

The first case of Corona Virus infection, which has caused a pandemic resulting in catastrophic health implications and human miseries throughout the globe, was detected in state on 08.03.2020. It was a case of international traveler returning to Bengaluru Urban.

A robust surveillance system with elaborate contingency plan is in place for limiting the spread of the disease.

In the fight against COVID-19 pandemic an effective intervention in the form of COVID vaccination has been implemented in Karnataka since January 16th 2021 as per Government of India operational guidelines.

The state is addressing the ongoing challenge of COVID 19 through the 5 pillars of Management i.e., "Test- Track- Treat- Vaccinate and Adherence to COVID Appropriate Behaviour".

1	Today's Discharges	60							
2	Total Discharges	4032010							
3	Today's Tests Conducted	12431							
4	Total Tests Conducted								
5	New Cases Reported Today (12.01.2023, 00:00 to 23:59)	34							
6	Total Active Cases	162							
7	Today's Deaths Reported	0							
8	Total Covid Deaths	40266							
9	Total Positive Cases	4072480							
10	Positivity Rate for the day (12.01.2023, 00:00 to 23:59)	0.27%							
11	Weekly Total Positivity Rate [#]								
12	Case Fatality Rate (CFR) for the day (12.01.2023, 00:00 to 23:59) 0.00								
13	Weekly Case Fatality Rate [#] 0.00								

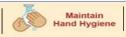
From 07-01-2023 to 13.01.2023

		CUMULATIVE						
SI. No	Intl Airport	No of Intl flights	No of Passenger Result passengers tested Recived			Positive Reports	Positive (Jan - 2023)	Positive since 2020
1	Bengaluru	26	4288	113	117	1	10	3608
2	Managaluru	6	862	20	0	0	0	678

	Particulars	Cumulative
Α	Total Passengers screened at Air ports	2196888
В	Total Passengers tested at Airports	69077

Date: 13-01-2023







Source: Cowin	N Portal district wise	report
	Day 727 (till 3:30 PM)	Cumulative (16.01.2021 to 13.01.2023
Achievement of HCW 1st dose	0	766605
Achievement of HCW 2nd dose	1	766907
Achievement of HCW Precaution Dose	62	534545
Achievement of FLW 1st dose	1	946343
Achievement of FLW 2nd dose	12	949267
Achievement of FLW Precaution Dose	99	599626
Achievement of 12-14 years 1st dose	7	2324891
Achievement of 12-14 years 2nd dose	2	2150187
Achievement of 15-17 years 1st dose	58	2815576
Achievement of 15-17 years 2nd dose	151	2714944
Achievement of 18-44 years 1st dose	186	29388140
Achievement of 18-44 years 2nd dose	561	29536603
Achievement of 44-59yrs 1st dose	16	11599649
Achievement of 44-59yrs 2nd dose	65	11769227
Achievement of above 60 years 1st dose	8	7320689
Achievement of above 60 years 2nd dose	58	7447045
Achievement of 18+ years Precaution Dose	12694	5915168
Achievement of 60+ years Precaution Dose	884	3615562
Achievement of > 45 years 1st dose	24	18920338
Achievement of > 45 years 2nd dose	123	19216272
Total 1st dose administered	276	55161893
Total 2nd dose administered	850	55334180
Total Precaution Doses administered	13739	10664901
Total Achievement	14865	121160974
Severe AEFIs	0	2
Serious AEFIs	0	23

LABORATORY DATA

	Test	done	details	-12-01	-2023
--	------	------	---------	--------	-------

Date	Rapid Antigen Detection Test	RT PCR & Other methods	Total Test		
Today	4359	8072	12431		
Cumulative Total (For 2023 till today)	44937	85979	130916		
Cumulative Total (For 2022)	3165442	9977684	13143126		
Cumulative Total (For year 2021)	6954678	35436679	42391357		
Cumulative Total (for year 2020)	3726803	10469262	14196065 69861464		
Cumulative Total (Tilldate)	13891860	55969604			

	Genome Sequencing COVID -19 Variants identified till date.										
SI.		March 20	21- Dec-2021	Jan-2022	2- Oct-2022	Nove & [December -2022	Grand Total			
No.	VoC/VoI	VOC reported	% contribution	VOC reported	% contributio n	VOC reported	% contribution	VOC reported	% contribution		
1	Alpha	156	3.50%	-	-	-		156	0.80%		
2	Beta	8	0.20%	-	-	-		8	0.04%		
3	Delta & its Sublineages	4027	90.70%	599	4.20%	0	0.00%	4626	23.94%		
4	Others (ETA/kappa/ pango)	184	4.10%	683	4.80%	278	37.30%	1145	5.92%		
5	Omicron of Which	66	1.50%	12852	90.90%	467	62.60%	13385	69.28%		
5a	BA 1.1.529	62	93.90.%	1808	14.00%	1	0.21%	1871	13.97%		
5b	BA1	4	6.10%	132	1.00%	0	0.00%	136	1.00%		
5c	BA2	-		9681	75.30%	223	47.70%	9904	73.90%		
5d	BA3	19 0.14% 0 0.		0.00%	19	0.14%					
5e	BA4	-	-	102	0.79%	0	0.00%	102	0.76%		
5F	BA5	•	-	1110	8.60%	22	4.71%	1132	8.45%		
	(i) XBB					221	47.30%	221	1.65%		
	Total	4441		14134		745		19320			

^{*}Data received from SSU.









Programmatic Updates

Mental Health Counselling Data (held on 12.01.2023)

No of patients counselled	Cumulative No of patients counselled					
28	2807384					

1	Karnataka has operationalised State Control Room & District Control Room for real time monitoring, address
	COWIN portal issues, AEFI queries and media scanning.
02	"Corona Watch" Mobile AP-P- can be downloaded from https://covid19.karnataka.gov.inln this app you can see
	the spots visited by Positive Patients up to 14 days Prior to testing Positive. Also, it shows the nearest First
	Respondent Hospitals and Helpline numbers.
03	During the COVID-19 lockdown period, for assisting public on fever, cold, cough & respiratory
	Problems a unique helpline Number 14410 called "Apthamitra" has been started by Government of
	Karnataka. 210 lines have been reserved for receiving calls of COVID-19.
04	To know the Result of the Covid test using SRF ID, please followthe link-
	https://www.covidwar.karnataka.gov.in/service1

Appeal to Public: Any individual who has been in personal contact with COVID-19 infected person must remain in Home Isolation irrespective of having any symptoms or not. Also, should self-notify if symptomatic to nearest Government Hospital or free call "Aptamitra" Helpline 14410. Follow COVID appropriate behavior such as maintain personal hygiene, wear mask covering both nose and mouth, use tissue paper/handkerchief while coughing or sneezing, frequently wash hands with soap and water or use hand sanitizer, maintain social distance and avoid attending mass social gatherings etc.,

Help us to Help you ←-----Stay Home, Be Safe
Let us fight COVID-19 together

All the Guidelines and Advisories are available at State Health and Family Welfare Department Website:

https://karunadu.karnataka.gov.in/hfw/kannada/Pages/covid-19.aspx

Govt. of Karnataka Official COVID-19 Information Website:

http://covid19.karnataka.gov.in

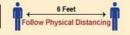
Date: 13-01-2023

COVID-19 Vaccination Program Information:

	District wise COVID-19 vaccination coverage																				
_	200 00	umulat	ive till		13.01.2023, 3:30 PM (Source: District wise coverage in CoWIN Po								Achievament Achievament								
	District	Achievem	ent Health C	are Worker	Achievem	ent Front Li	ine Worker		ent of 12-14 ears		ars		ars	Achievement	of 45+ years	of 18+ years	of 60+ years		Total Ac	hievement	
SI.No.		1st Dose	2nd Dose	Precaution Dose	1st Dose	2nd Dose	Precaution Dose	1st Dose	2nd Dose	1st Dose	2nd Dose	1st Dose	2nd Dose	1st Dose	2nd Dose	Precaution Dose	Precaution Dose	1st Dose	2nd Dose	Precaution Dose	Total Doses Administered
1	BBMP	210411	207209	97546	382027	373550	142105	297250	254164	361267	354115	5755563	5661473	2677558	2642943	744964	395653	9684076	9493454	1380268	20557798
2	Belagavi	44526	44844	38057	69152	69207	55740	188091	177662	232781	227534	2092909	2141179	1438580	1477619	350037	287489	4066039	4138045	731323	8935407
3	Mysore	40375	40872	26572	36040	36577	21334	109409	108266	135333	134848	1388809	1406997	1035423	1055085	444936	208023	2745389	2782645	700865	6228899
4	Bellary	22180	22584	19870	21522	21518	14444	126598	119997	157171	151418	1304627	1324383	749112	770181	361131	137939	2381210	2410081	533384	5324675
5	Tumkur	22970	23062	19793	20663	21941	14411	90168	81739	100654	96717	1077292	1077382	914861	927659	165703	110743	2226608	2228500	310650	4765758
6	Kalaburgi	23724	24003	13836	25976	26071	17105	120383	105082	151089	129034	1159320	1183293	658543	685723	113681	73536	2139035	2153206	218158	4510399
7	Vijayapura	16706	16989	12439	27565	27573	23827	100525	98473	118088	106921	1036452	1015596	640312	645017	232645	122423	1939648	1910569	391334	4241551
ĸ	Dakshina Kannada	50264	48851	29922	14149	14561	12164	71764	67971	96003	95076	946231	954797	707622	712540	100253	86954	1886033	1893796	229293	4009122
9	Dharwad	22160	22251	19629	18317	18847	19953	74375	64792	84025	79556	902720	907026	567497	582454	173231	92519	1669094	1674926	305332	3649352
10	Hassan	17500	17787	14054	18294	18898	13673	51464	49004	60605	58088	734210	741396	610302	623264	217687	183815	1492375	1508437	429229	3430041
11	Mandya	15343	15590	13930	14441	15036	13519	54427	51484	60344	59906	691517	715174	633266	653014	215069	180942	1469338	1510204	423460	3403002
12	Bagalkot	18111	18316	13455	26215	26178	13604	81910	71988	93031	88409	840974	835607	538093	543631	102022	86799	1598334	1584129	215880	3398343
13	Raichur	14963	15290	13268	11493	11942	12093	86775	82066	82595	81047	873940	881253	465351	475130	183173	75591	1535117	1546728	284125	3365970
14	Bangalore Urban	35048	34240	20742	28904	30700	28799	56462	50752	62308	61361	949755	928018	388575	377253	206133	64915	1521052	1482324	320589	3323965
15	Chitradurga	13632	14281	14833	29999	29674	33060	60740	54835	75406	73272	700841	706654	541144	549362	142127	131656	1421762	1428078	321676	3171516
16	Shimoga	23171	22797	13664	18196	18047	9205	58274	49861	72257	69896	735766	729471	555588	562460	125397	73982	1463252	1452532	222248	3138032
17	Davanagere	15957	15941	11693	15942	16324	8337	54102	53396	79808	79121	697305	705279	519595	532537	191828	102185	1382709	1402598	314043	3099350
18	Bidar	13603	13864	11399	22582	22947	16758	73134	67095	87229	84738	739536	763840	487434	510212	94634	77181	1423518	1462696	199972	3086186
19	Kolar	14829	15154	13671	17451	18118	19126	55059	51969	76038	72651	721536	749701	452156	470832	188964	128901	1337069	1378425	350662	3066156
20	Haveri	9738	9896	8655	9052	9503	8378	59515	59135	76737	73309	727717	729946	460309	471124	111445	75563	1343068	1352913	204041	2900022
21	Koppal	10231	10362	11053	12268	12633	12470	67181	66478	84049	82472	626414	620452	355362	366379	198345	88300	1155505	1158776	310168	2624449
22	Uttar Kannada	15452	15546	13320	11067	11391	9312	44645	44058	57304	56262	575178	578168	472849	482315	126827	95006	1176495	1187740	244465	2608700
23	Udupi	24295	24328	18855	7315	7576	6851	35901	35876	49361	48958	510602	506821	463459	463229	132880	144577	1090933	1086788	303163	2480884
24	Chikkaballapur	9716	9917	8899	10768	11064	8797	44788	43144	59063	58221	546717	546238	417615	425195	176534	92185	1088667	1093779	286415	2468861
25	Yadgir	6254	6430	6409	17768	17807	12717	63198	52338	63322	58141	529600	547733	290150	306055	178315	59219	970292	988504	256660	2215456
26	Ramanagara	9262	9591	9085	12907	13415	13426	34080	31281	40082	38797	450380	462626	357862	365592	128803	119535	904573	921302	270849	2096724
27	Bangalore Rural	11353	11615	9598	17598	18579	15767	39917	37789	41382	40036	512848	552061	297302	297669	134446	50541	920400	957749	210352	2088501
28	Chikamagalur	10132	10313	8326	7874	8245	4875	33889	33572	42414	42155	423039	435043	379071	383940	122131	74719	896419	913268	210051	2019738
29	Gadag	10367	10521	9153	8980	9231	7016	41930	38755	59184	57720	487385	480140	313444	317528	79800	61594	921290	913895	157563	1992748
30	Chamarajanagar	7991	8109	7062	7016	7221	6397	30428	28833	32327	31756	427947	419782	351590	357629	109958	92075	857299	853330	215492	1926121
31	Kodagu	6341	6354	5757	4802	4893	4363	18509	18332	24319	23409	221010	229074	180313	182701	62069	41002	455294	464763	113191	1033248
	Total	766605	766907	534545	946343	949267	599626	2324891	2150187	2815576	2714944	29388140	29536603	18920338	19216272	5915168	3615562	55161893	55334180	10664901	121160974

Date: 13-01-2023





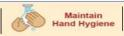




Districtwise Abstract of COVID-19 Death Today's Total Total due to Total Total SI. Today's Today's Reported **District Name** Active Covid Non-No **Positives** Discharges Covid **Positives** Discharges Cases **Deaths** Covid **Deaths** reasons Bagalakote Ballari Belagavi Bengaluru Rural Bengaluru urban 28* Bidar Chamarajanagara Chikkaballapura Chikkamagaluru Chitradurga O Dakshina Kannada Davanagere Dharwada Gadag Hassana Haveri Kalaburagi Kodagu Kolara Koppala Mandya Mysuru Raichuru Ramanagara Shivamogga Tumakuru Udupi Uttara Kannada Vijayapura Yadagiri Others* Total









^{*}Including Backlog cases approved by BBMP.

Annexure – I

			Today's Discharges
Sl.No	District Name	Total	Patient Number*
1	Bagalakote	2	4128764 4128765
2	Ballari	0	0
3	Belagavi	1	4128720
4	Bengaluru Rural	1	4128677
5	Bengaluru Urban	47	4128664 4128669 4128686 4128687 4128688 4128691 4128693 4128694 4128695 4128703 4128710 4128711 4128736 4128738 4128741 4128715 4128716 4128717 4128718 4128722 4128726 4128727 4128728 4128699 4128729 4128730 4128732 4128744 4128780 4128678 4128731 4128552 4128662 4128663 4128670 4128696 4128697 4128698 4128706 4128707 4128708 4128734 4127778 4127937 4128013 4128535 4128651
6	Bidar	0	0
7	Chamarajanagara	0	0
8	Chikkaballapura	0	0
9	Chikkamagaluru	0	0
10	Chitradurga	2	4128615 4128759
11	DakshinaKannada	0	0
12	Davanagere	0	0
13	Dharwada	0	0
14	Gadag	0	0
15	Hassana	0	0
16	Haveri	0	0
17	Kalaburagi	0	0
18	Kodagu	0	0
19	Kolara	1	4128782
20	Koppala	0	0
21	Mandya	1	4128782
22	Mysuru	2	4128721 4128735
23	Raichuru	0	
24	Ramanagara	0	0
25	Shivamogga	1	4128689
26	Tumakuru	0	0
27	Udupi	2	4128665 4128666
28	Uttara Kannada	0	0
29	Vijayapura	0	0
30	Yadagiri -	0	0
	Total	60	

^{*} Patient numbers are State P Code

Annexure – 2

No COVID-19 Death reported today.



